

MUDARABAH INVESTMENT ACCOUNT - TERM FUND-i

Fund Performance Report for the Quarter Ended 30 September 2017

Dear Valued Investment Account Holder ("IAH"),

We are pleased to present the following fund performance report for the quarter-ended 30 September 2017.

FUND INFORMATION

Type of Product

- This is an unrestricted investment account known as Mudarabah Investment Account under the Term Fund-i, where the customers provide the Bank with the mandate to invest in the Bank's selected portfolio of Shariah compliant assets, which may provide customers with potentially higher returns. Applicable Product
- General Investment Account-i ("GIA-i")
- Type of Investors
- Individual
- Small & Medium Enterprises ("SME")
- Business Banking ("BB")
- Global Banking ("GB")
- **Fund Inception**
- 16 July 2015

Fund Investment Objectives

- The Fund's objective is to preserve capital while providing stable returns through low to moderate risk investments
- Fund Investment Strategy
- The Fund will be invested in a blended portfolio of the Bank's assets
- This is a low to moderate risk investment to achieve capital preservation and steady returns

Profit Distribution Frequency

Monthly

Valuation

• The Bank will perform valuation of the underlying assets of the Fund in accordance with the Malaysian Financial Reporting Standards ("MFRS") which will be carried out on a monthly basis

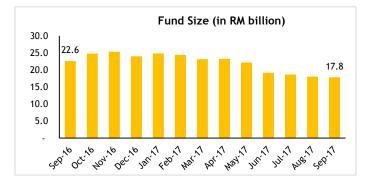
Other Information

• For fees, charges and other details on the product, please refer to www.maybank2u.com.my

FUND PERFORMANCE

Fund Size and Growth

As at September 2017, the Term Fund-i balance was recorded at RM 17.8 billion, 21% reduction year-on-year from RM 22.6 billion in September 2016.



FUND PERFORMANCE

Asset Allocation

The fund is invested in a portfolio of the Bank's retail and nonretail assets¹ and the asset allocation for the past two quarters is as per the table below. The asset allocation is within the stated investment objective and strategy.

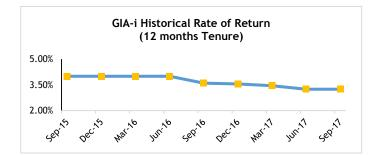
Type of Assets	Gl/	A-i	GIA-i Campaign		
	Jun 2017	Sep 2017	Jun 2017	Sep 2017	
Retail	100%	100%	100%	100%	
Financing					
Non-Retail	-	-	-	-	
Financing					
Marketable	-	-	-	-	
Securities					
	100%	100%	100%	100%	

Notes

¹Retail assets consist of Unit Trust, Automobile, Home, Personal and Credit Card Financing while non-retail assets consists of SME Term and BB Term Financing

Profit Rate of GIA-i

Based on the performance of the underlying assets, the profit rate to customers for 12 months tenure recorded an average of 3.70% p.a. since the Fund's inception and an average of 3.37% p.a. for 2017.



Period	16 Jul 2017 to 15 Aug 2017		16 Aug 2017 to 15 Sep 2017		16 Sep 2017 to 15 Oct 2017	
	Fund Profit Rate to IAH (p.a.)	Profit Sharing Ratio ("PSR") (IAH : Bank)	Fund Profit Rate to IAH (p.a.)	Profit Sharing Ratio ("PSR") (IAH : Bank)	Fund Profit Rate to IAH (p.a.)	Profit Sharing Ratio ("PSR") (IAH : Bank)
1 - 2 mths	3.00%	63:37	3.00%	63:37	3.00%	63:37
3 - 5 mths	3.15%	66:34	3.15%	66:34	3.15%	66:34
6 - 11 mths	3.20%	67:33	3.20%	67:33	3.20%	67:33
12 - 24 mths	3.25%	68:32	3.25%	68:32	3.25%	68:32
36 mths	3.35%	70:30	3.35%	70:30	3.35%	70:30
48 mths	3.45%	72:28	3.45%	72:28	3.45%	72:28
60 mths	3.55%	74:26	3.55%	74:26	3.55%	74:26

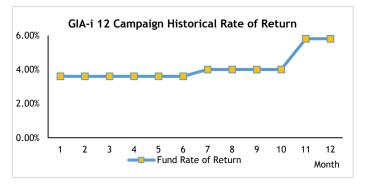
Notes:

- 1. The fund profit rate represents the net profit rate to the IAH and is computed based on the following formula:
- Profit rate = (Total Income Impairment Allowances) * PSR
- 2. Past performance is not reflective of future performance

FUND PERFORMANCE

Profit rate of GIA-i 12-month Campaign ("GIA-i 12")

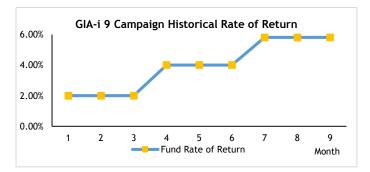
This section is applicable for customers who have made placement under the GIA-i 12 campaign from 16th October 2016 until 31st March 2017.

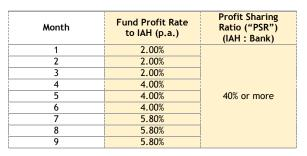


Month	Fund Profit Rate to IAH (p.a.)	Profit Sharing Ratio ("PSR") (IAH : Bank)			
1	3.60%				
2	3.60%				
3	3.60%				
4	3.60%	50% or more			
5	3.60%				
6	3.60%				
7	4.00%	JU% OF HIDE			
8	4.00%				
9	4.00%				
10	4.00%				
11	5.80%				
12	5.80%				

Profit rate of GIA-i 9-month Campaign ("GIA-i 9")

This section is applicable for customers who have made placement under the GIA-i 9 campaign from 16th April 2017 until 15th August 2017.





FUND PERFORMANCE

Profit rate of GIA-i 6-month Campaign ("GIA-i 6")

This section is applicable for customers who have made fresh fund placement under the GIA-i 6 campaign from 16th September 2017 until 15th January 2018.



Notes:

The fund profit rate represents the net profit rate to the IAH and is 1. computed based on the following formula:

3.97%

50% or more

- Profit rate = (Total Income Impairment Allowances) * PSR 2.
- Past performance is not reflective of future performance

MARKET OUTLOOK

1

Malaysia's real GDP growth is expected to expand by +5.5% in 2017 (2016:+4.2%) underpinned by sustained consumer spending, stronger growth in public and private investments, a rebound in Government consumption expenditure and a firmer export growth. Growth in public and private investments will be driven by the rollout of existing and new major infrastructure and investment projects. The Overnight Policy Rate is also expected to remain unchanged at 3.00% in 2017 aimed at supporting domestic demand. The Bank's financing growth is expected to be in-line with industry growth in 2017, by focusing on pockets of opportunities within the consumer segment, retail SME and corporate financing.

Source: Maybank Islamic Berhad Financial Statements for the third quarter-ended 30 September 2017

This fund performance report is prepared exclusively for the benefit of investment account holders and no part of this document may be reproduced or copied in any form or by any means without prior written permission or consent of the Maybank Islamic Berhad. The information in this performance report reflects prevailing conditions and our views as of this date. Maybank Islamic Berhad accepts no responsibility to anyone other than the parties identified in the fund performance report for the information contained in this document.