

MUDARABAH INVESTMENT ACCOUNT - DAILY FUND-i (INDIVIDUAL)

Fund Performance Report for the Quarter Ended 31 December 2019

Dear Valued Investment Account Holder ("IAH"),

We are pleased to present the following fund performance report for the quarter-ended 31 December 2019

FUND INFORMATION

Type of Product

 This is an unrestricted investment account known as Mudarabah Investment Account under the Daily Fund-i (Individual), where the customers provide the Bank with the mandate to invest in the Bank's selected portfolio of Shariah compliant assets, which may provide customers with potentially higher returns

Applicable Products

- Golden Savvy Account-i ("GSA-i")
- Zest-i or formerly known as net Account-i
- Private Banking Account-i ("PBA-i")
- Premier Mudarabah Account-i ("PMA-i")

Type of Investors

• Individual

Fund Inception

• 16 July 2015

Fund Investment Objectives

 The Fund's objective is to preserve capital while providing stable returns through low risk investments

Fund Investment Strategy

- The Fund will be invested in a blended portfolio of the Bank's assets
- This is a low risk investment to achieve capital preservation and steady returns

Profit Distribution Frequency

Monthly

Valuation

 The Bank will perform valuation of the underlying assets of the Fund in accordance with the Malaysian Financial Reporting Standards ("MFRS") which will be carried out on a monthly basis

Other Information

 For fees, charges and other details on the product, please refer to www.maybank2u.com.my

FUND PERFORMANCE

Fund Size and Growth of Daily Fund-i (Individual)

As at December 2019, the Daily Fund-i (Individual) balance was recorded at RM 3.9 billion, 20% year-on-year growth from RM 3.2 billion in December 2018.



FUND PERFORMANCE

Asset Allocation of Daily Fund-i (Individual)

The fund is invested in a portfolio of the Bank's retail and non-retail assets¹ and the asset allocation for the past three quarters is as per the table below. The asset allocation is within the stated investment objective and strategy.

Type of Assets	Sept 2019	Dec 2019
Retail Financing	92%	91%
Non-Retail Financing	8%	9%
Marketable Securities	-	-
	100%	100%

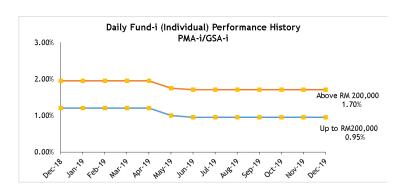
Notes:

¹ Retail assets consist of Unit Trust, Automobile, Home, Personal and Credit Card Financing while non-retail assets consists of SME, BB and CB Financing

Profit Rate of Daily Fund-i (Individual)

(a) GSA-i & PMA-i

Based on the performance of the underlying assets, the profit rate to customers for the highest balance band (above RM200,000) recorded an average of 1.79% p.a. since the Fund's inception and an average of 1.70% p.a. for 4Q 2019. The rate to customers for the lowest balance band (up to RM200, 000) recorded an average of 1.04%p.a. since the Fund's Inception and an average of 0.95%p.a. for 4Q 2019.



Period	16 Oct 2019 to 15 Nov 2019		16 Nov 2019 to 15 Dec 2019		16 Dec 2019 to 15 Jan 2019	
	Fund Profit Rate to IAH (p.a.)	Profit Sharing Ratio ("PSR") (IAH: Bank)	Fund Profit Rate to IAH (p.a.)	Profit Sharing Ratio ("PSR") (IAH: Bank)	Fund Profit Rate to IAH (p.a.)	Profit Sharing Ratio ("PSR") (IAH: Bank)
Up to RM200,000	0.95%	19:81	0.95%	19.81	0.95%	19.81
Above RM200,000	1.70%	34:66	1.70%	34:66	1.70%	34:66

Notes:

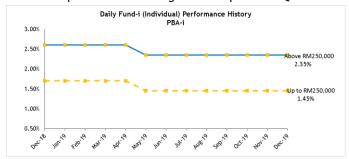
- The fund profit rate represents the net profit rate to the IAH and is computed based on the following formula:
 - Profit Rate = (Total Income Impairment Allowances) * PSR
- 2. Past performance is not reflective of future performance.



FUND PERFORMANCE

(b) PBA-i

Based on the performance of the underlying assets, the rate of return to customers for highest balance band (above RM250,000) recorded an average of 2.43% p.a. since the Fund's inception and an average of 2.35% p.a. for 4Q 2019. The rate of return to customers for lowest balance band (up to RM250,000) recorded an average of 1.53%p.a. since the Fund's Inception and an average of 1.45%p.a. for 4Q 2019.



Period	16 Oct 2019 to 15 Nov 2019		16 Nov 2019 to 15 Dec 2019		16 Dec 2019 to 15 Jan 2019	
	Fund Profit Rate to IAH (p.a.)	Profit Sharing Ratio ("PSR") (IAH: Bank)	Fund Profit Rate to IAH (p.a.)	Profit Sharing Ratio ("PSR") (IAH: Bank)	Fund Profit Rate to IAH (p.a.)	Profit Sharing Ratio ("PSR") (IAH: Bank)
Up to RM250,000	1.45%	29:71	1.45%	29:71	1.45%	29:71
Above RM250,000	2.35%	47:53	2.35%	47:53	2.35%	47:53

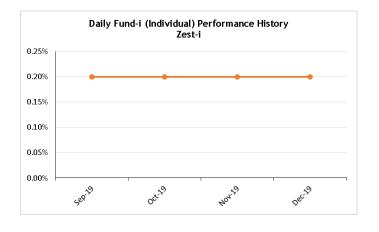
Notes:

- The fund profit rate represents the net profit rate to the IAH and is computed based on the following formula:
- Profit Rate = (Total Income Impairment Allowances) * PSR
- 2. Past performance is not reflective of future performance.

(c) Zest-i or formerly known as net Account-i

net Account-i was revamped into Zest-i beginning 1 September 2019 by introducing permanent prize draw feature and lower indicative profit rate.

Based on the performance of the underlying assets, the profit rate to customers recorded an average of 0.20% p.a. since the Fund's inception and an average of 0.20% for Q4 2019.



FUND PERFORMANCE

Period	16 Oct 2019 to 15 Nov 2019	16 Nov 2019 to 15 Dec 2019	16 Dec 2019 to 15 Jan 2019
Fund Profit			
Rate to IAH	0.20%	0.20%	0.20%
(p.a.)			
Profit Sharing			
Ratio ("PSR")	4:96	4:96	4:96
(IAH: Bank)			

Notes:

- 1. The fund profit rate represents the net profit rate to the IAH and is computed based on the following formula:
- Profit Rate = (Total Income Impairment Allowances) * PSR
- 2. Past performance is not reflective of future performance.

MARKET OUTLOOK

The global economy is expanding at a more moderate pace, with the slowdown becoming more synchronised across both the advanced and emerging economies. There is also evidence of the weak global trade affecting domestic demand, particularly investment activity. Going forward, geopolitical tensions, policy uncertainty and the unresolved trade disputes could exacerbate financial market volatility and further weigh on the global growth outlook. Monetary easing and other policy measures are expected to provide some support to growth.

For the Malaysian economy, latest indicators are in line with expectations, suggesting moderate expansion of economic activity for the third quarter. Going forward, growth is expected to remain anchored by firm private sector expenditure. While private investment is projected to remain modest, household spending will be supported by continued employment and wage growth. The recent Government measures will provide additional impetus to economic activity. On the external front, while exports will continue to be affected by slower global demand, this will be partly mitigated by its diversified structure. Overall, growth of the Malaysian economy is expected to be within projections in 2019 and the pace sustained going into 2020. This projection remains subject to downside risks, mainly stemming from uncertainties in global economic and financial conditions as well as weakness in commodity-related sectors.

Average headline inflation in 2019 will be low. In 2020, headline inflation is expected to average higher but remain modest. This reflects mainly the lapse in the impact from consumption tax policy changes, the lifting of the domestic retail fuel price ceiling amid the relatively subdued outlook on global oil prices, and measures in place to contain food prices. The trajectory of headline inflation will, however, be dependent on global oil and commodity price



MARKET OUTLOOK

At the current level of the OPR, the stance of monetary policy remains accommodative and supportive of economic activity. The MPC will continue to assess the balance of risks to domestic growth and inflation, to ensure that the monetary policy stance remains conducive to sustainable growth amid price stability.

The meeting also approved the schedule of MPC meetings for 2020. In accordance with the Central Bank of Malaysia Act 2009, the MPC will convene six times during the year. The meetings will be held over two days, with the Monetary Policy Statement released at 3 p.m. on the second day of the MPC meeting.

Source: BNM Monetary Policy Statement 5th Nov 2019

This fund performance report is prepared exclusively for the benefit of investment account holders and no part of this document may be reproduced or copied in any form or by any means without prior written permission or consent of the Maybank Islamic Berhad. The information in this performance report reflects prevailing conditions and our views as of this date. Maybank Islamic Berhad accepts no responsibility to anyone other than the parties identified in the fund performance report for the information contained in this document.